

# Energy poverty: The "efficiency" of energy efficiency measures in Italy

CA-EED, PM10: WG Session 10.1

Tackling energy poverty via energy efficiency measures

22 March 2022

Alessandro Fiorini / DUEE-SPS-MPE





























Italian national agency for new technologies, energy and sustainable economic development



# Support to the Ministry of Ecological Transition; regional and local authorities:

- Transposition of energy efficiency directives into national legislation
- Implementation of energy efficiency measures and policies
- Policy support on socio-economic issue pertaining sustainable transition





#### **Presentation outline**

- Updated figures on Energy Poverty in Italy;
- 2. Overview on energy efficiency measures (structure and data);
- 3. Effectiveness towards energy poverty alleviation: reflections!

# **Evidence from data: 2020 updates**

Energy poverty indicators: HBS, 2020 – Istat (1/4)

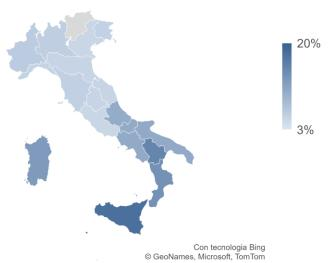


National level: 8%



Regional level (national thresholds): 5%-18%

Regional level (regional thresholds): 3.5%-15.4%



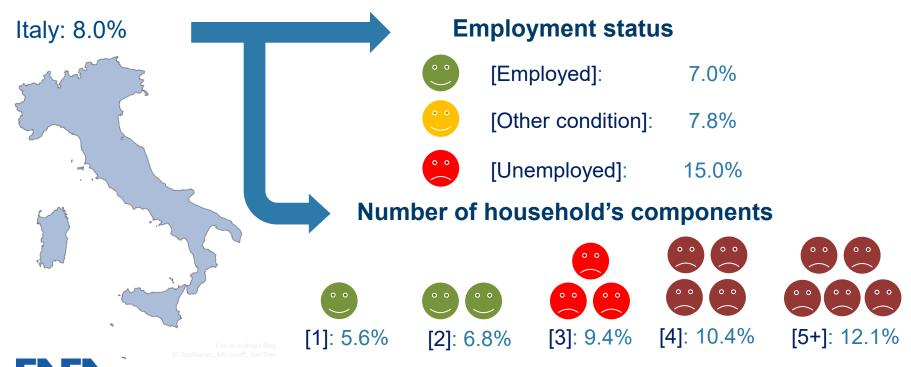


Con tecnologia Bing © GeoNames, Microsoft, TomTom




# **Evidence from data: 2020 updates**

## Energy poverty indicators: HBS, 2020 – Istat (2/4)



# **Evidence from data: 2020 updates**

## Energy poverty indicators: HBS, 2020 – Istat (3/4)



# Policy response to energy poverty: fiscal deduction schemes

## Fighting energy poverty in Italy

#### Social bonus

# Bonus elettricità

- Economic hardship
   Poor/large households
- Severe health condition Life-support devices

# Bonus gas 🚱

Economic hardship
 Type of service

#### EE: tax deductions...

## Bonus casa 🕥

- DPR 917/1986
- 50%

## Ecobonus 🖗

- L. 296/1996 (Budget law 2007)
- 50%-90% (+ other incentives)

# Superbonus 🚿

- L.D. 34/2020 (Decreto rilancio)
- 110%

#### ...and incentives!

#### Conto termico

- MD 917/1986
- Households and PAs

#### Plus:

NP info and training

- LD 73/2020

Energy communities

- MD 16/09/2020

...and Projects, by the way



# Policy response to energy poverty: fiscal deduction schemes

## **Energy efficiency in buildings: fiscal deductions (ENEA)**

	Bonus casa	Ecobonus (Single unit)	Ecobonus (Condos)	Ecobonus+ Sismabonus (Condos)	Bonus facciate	Superbonus
Purpose	Renovation of dwellings; Renovation of common parts of buildings.	Energy performance of existing buildings	Energy performance of existing buildings (condominiums)	Energy performance of existing buildings; Improvement of seismic performance.	Renovation of vertical opaque structures of external facades.	Energy efficinecy, Sismabonus, PV, charging stations in residential buildings
Legal framework	DPR. 917/1986 (art. 16 bis)	L. 296/2006	L. 232/2016	L. 205/2017	L. 160/2019	L. 77/2020
Percentage	50%	50%-65%	70%-75%	80%-85%	90%	110%
Period	10 years	10 years	10 years	10 years	10 years	5 years
Maximum amount*	E: 96K (EUR/dwelling)	D: 30k,60k - 100k (EUR/dwelling)	E: 40k (EUR/n. dwellings)	E: 136k (EUR/n. dwellings)	None	Depending on intervention



#### The Ecobonus in numbers

#### L. 296/2006, refinanced yearly by annual National Budget Laws

#### 2020:

By intervention	Number of interventions	Investment (EUR million)	Energy saving (GWh/year)
Condominiums	360	103.1	24.3
Global retrofitting	2,117	175.3	69.7
Envelope insulation	14,234	504.1	296.6
Windows replacement	140,594	1,112.7	347.5
Solar shading	94,958	269.5	19.4
Solar panels for sanitary water	4,664	36.0	29.2
Winter air coniditioning	230,496	1,115.2	572.9
Building automation	1,710	20.3	2.5
TOTAL	489,133	3,336.17	1,362.1

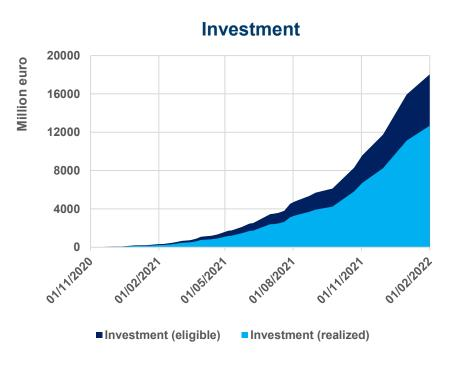
2007-2020:

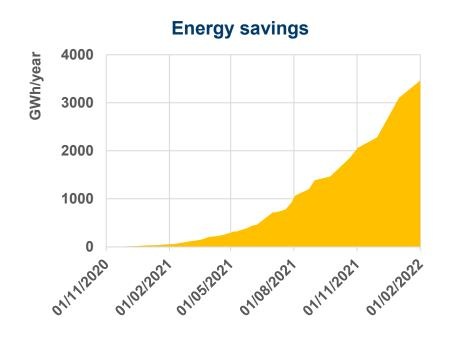
Interventions: 4.5+ million
Investment: 4.5+ EUR billion
Energy saving: 19 TWh



## The Superbonus in numbers

#### L. 77/2020, updated by 2021 National Budget Law







# Potential impact in terms of energy poverty alleviation

How do fiscal deductions for energy retrofitting in buildings work against energy poverty?

Specific:

#### **General:**

- Structural- long-term solutions to reduce energy costs
- Provide multiple benefits (health, productivity, ...)

Low income households

- High percentage of detraction
- Fiscal credit transfer option
- Take advantage from invoice discount

#### **Provisions for:**

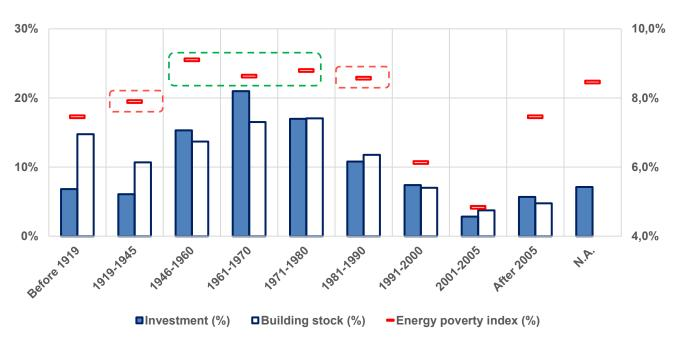
- Social housing providers
- Third Sector Entities



# **EE fiscal deductions VS Energy poverty**

## Ecobonus (2020)

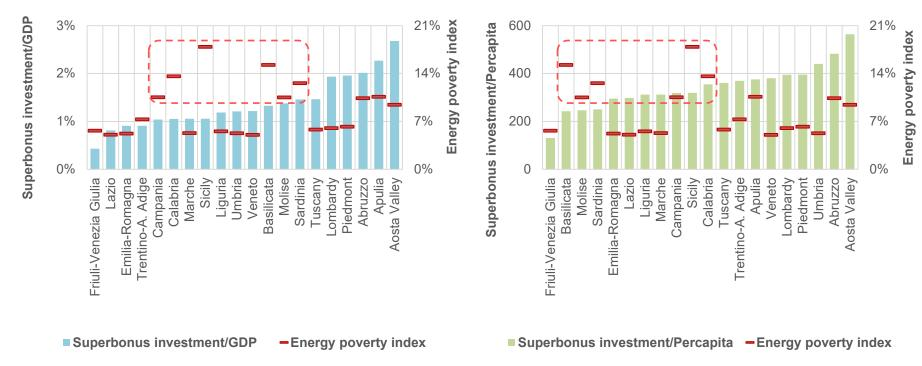
Investment and energy saving (%), Building stock (%), Energy poverty index (%)





# EE fiscal deductions VS Energy poverty

## **Superbonus (at 1st Febraury 2022)**

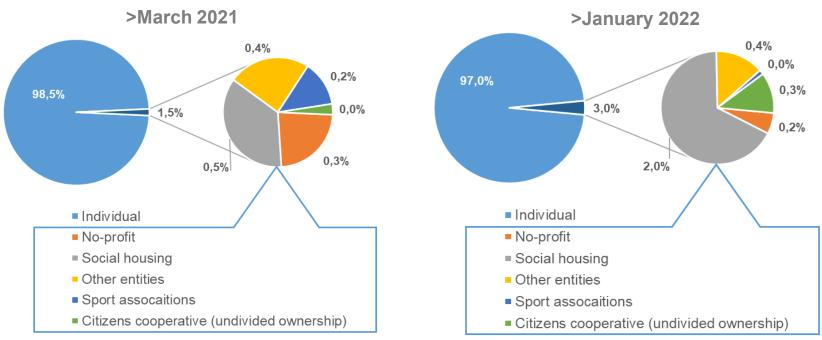




# **EE fiscal deductions VS Energy poverty**

## **Superbonus**

#### **Share of investment (by type of beneficiary)**





# **Challenges**

- Fiscal deductions: many solutions (many actors)
  - Set-up simplified "structural" measures
- Superbonus: technical and procedural complexity
  - Improvement of the EPC of the building by at least 2 classes
  - Compliance with the (techno/economic) "accuracy of expenses" principle
- Complex tax legislation (but still evolving)
- Optimization among measures
  - Superbonus/Energy efficiency; Superbonus/Renewables































https://www.enea.it/en

https://www.efficienzaenergetica.enea.it/pubblicazioni/

