

A Local Authority Approach to Energy Management

The Dublin City Council Experience

2nd December 2020

Céline Reilly, EPO and Executive Manager Dublin City Council

Presentation Summary



- Local authority sector energy management, metering and monitoring and project pipelines*
- Sector performance, ISO50001 in LAs*
- National public lighting projects aiming to retrofit 300,000 public lights, performance based tendering
- EPC examples procurement, delivery and results
- What 2030 target means for local authorities*
- Energy community retrofit examples*

- National Context
- Public Sector Strategy and Partnerships
- Approach to Energy Management
- 2030 targets and our Project Pipeline
- Action Areas to meet targets:
 - Long Term Housing Renovation Strategy
 - Decarbonisation
 - Mobility, Transport and Air Quality
- Community Retrofits

National Context




- National Energy Efficiency Action Plan
 - Lead by example
 - 33% energy efficiency improvement
- SI 426
 - Exemplary role of public bodies
 - Public sector energy audits
- The Public Sector Energy Efficiency Strategy
 - SEAI public sector partnership programme
 - Public Sector ISO 50001 programme
- National Energy & Climate Plan
 - 50% improvement in energy efficiency
 - 40% reduction in CO₂ equivalent
 - All public buildings to reach BER 'B' rating



Public Sector Local Authority Charter and Strategy





 Leverage the integrated resources of:

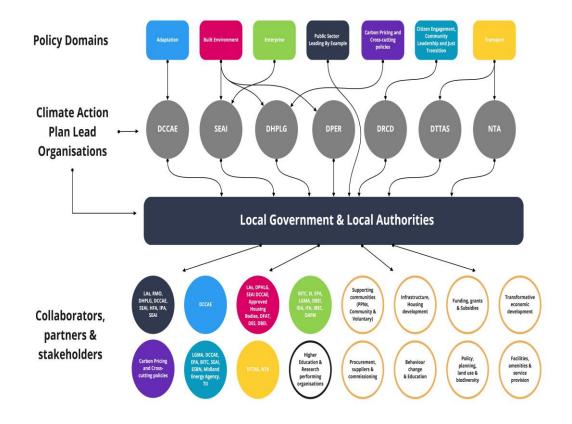
31 Local Authorities

28,000 Staff

Networks in Communities, In Businesses,

In Governmental and Non Governmental sectors

- 6 Strategic Goals
- Goal 2: Achieve the Energy Efficiency and GHG targets and prioritise Decarbonisation



Local Context DCC Climate Change Action Plan



- DCC Climate Change Action Plan 2019-2024 published.
- The plan sets out how the Council will improve energy efficiency and reduce greenhouse gas emissions in its own buildings and operations
- Five key areas, which will be continuously monitored, evaluated and updated to 2030 and beyond:
 - Energy & Buildings
 - Transport
 - Flood resilience
 - Nature Based Solutions
 - Resource management
- The key targets included:
 - 33% improvement in the Council's energy efficiency by 2020
 - 40% reduction in the Council's greenhouse gas emissions by 2030



Energy Management Energy Review



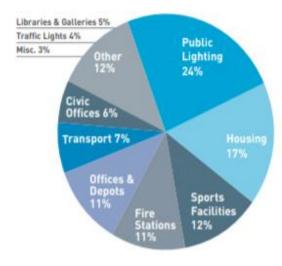
DCC carries out an energy review annually highlighting total energy consumed in the past year, along with the total cost and carbon emissions associated with this energy use.

Objectives:

- To show clear understanding of the energy being used within the Local Authority.
- Break down energy consumption into Significant Energy Users (SEUs).
- Track energy performance with the development of Energy Performance Indicators (EnPIs).
- Identify the areas with greatest energy saving potential and what areas DCC needs to prioritise in order to meet targets.

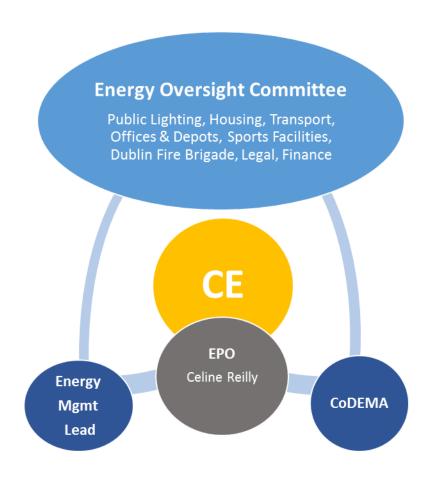
- 8 SEUs identified
- Represents
 - 151 GWh of primary energy,
 - 27,900 tCO₂ and
 - €9.9 million in energy spend
- Represents 88% of the total primary energy requirement of DCC





Energy Management Energy Oversight Committee





- DCC Completed SEAI ISO 50001 accelerator programme & set up interdepartmental Energy Oversight Committee (EOC)
- Representatives of senior management from all identified SEUs and departments that can significantly affect energy performance.
- Role to coordinate all energy related matters so that energy efficiency and carbon reduction efforts are targeted, structured and monitored.

Metering and Monitoring Energy Efficiency



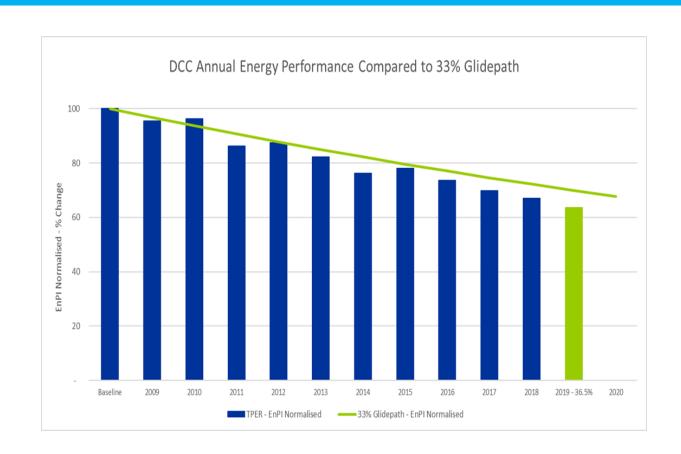
The public sector energy performance is tracked through SEAI's monitoring and reporting system.

M&R tracks DCC's energy performance to 2020:

- Baseline year of Total Primary Energy Requirement
 (TPER) Average between 2006 2008
- An activity metric of TPER/population served.

DCC Performance: Energy Efficiency:

- DCC has achieved a 36.5% energy efficiency improvement (2019)
- Represents 50.7 GWh of primary energy and 17,316
 tonnes of CO₂ saved since baseline.



2030 Targets Energy Efficiency and GHG Emissions

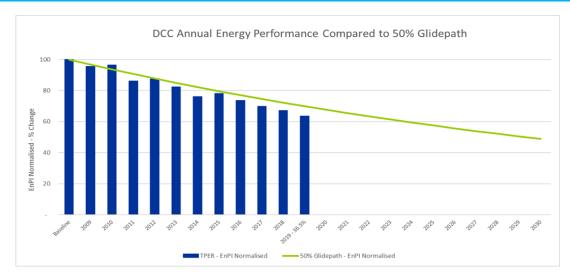


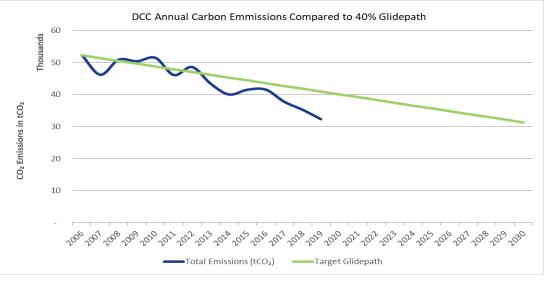
Energy Efficiency

- A new target: 50% energy efficiency improvement by 2030.
- Requiring a further 37 GWh of primary energy reduction.
- Annual target of 1.4% or 3.7 GWH of primary energy reduction.
- Compared to the baseline year, DCC's CO₂ emissions in 2019 had reduced by 38% to 32,247 tonnes of CO₂.

GHG Emissions:

- This is a reduction of 19,900 tonnes of CO₂.
- This leaves a gap-to-target of 920 tonnes of CO₂ between now and 2030.
- This will be reviewed following the publication of revised targets nationally

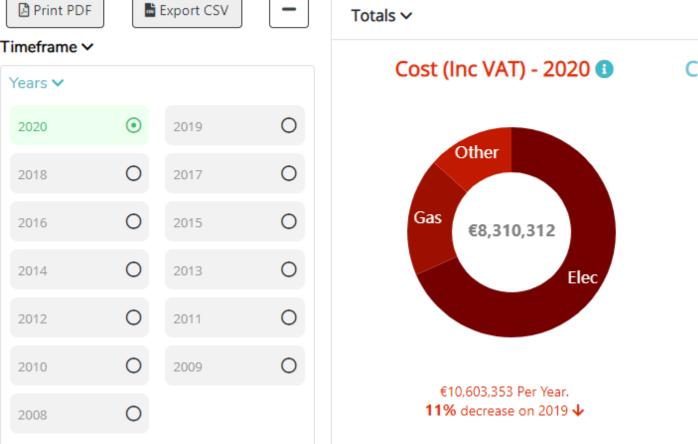


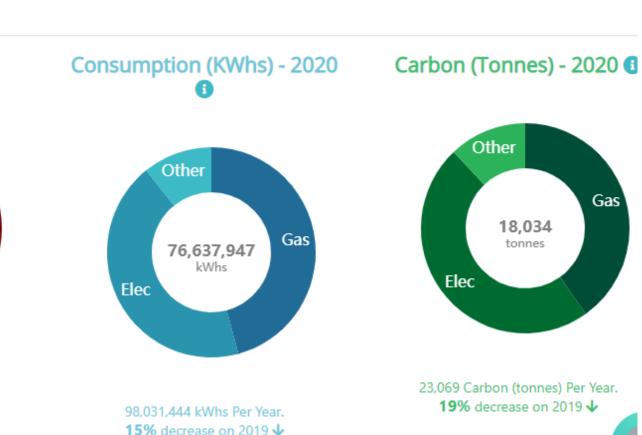


Tracking Progress - Driving Change



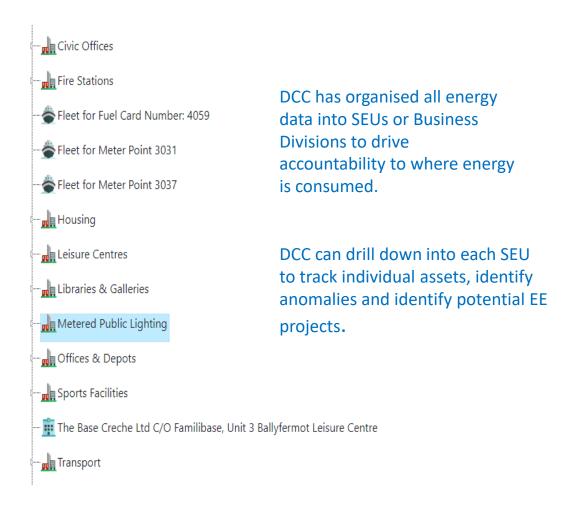
5 Year Energy Estimate: €58,658,933 •

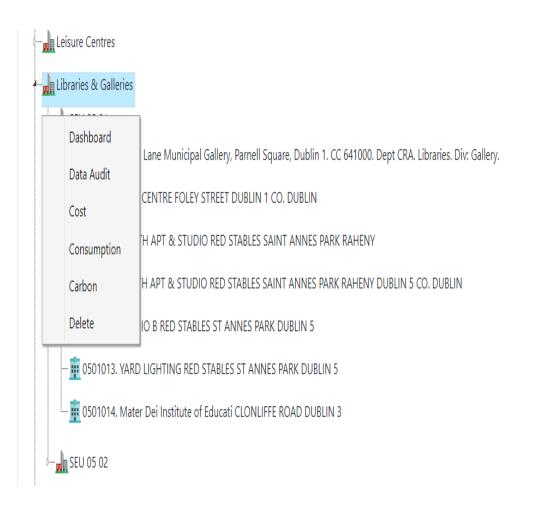




Tracking Progress — Data

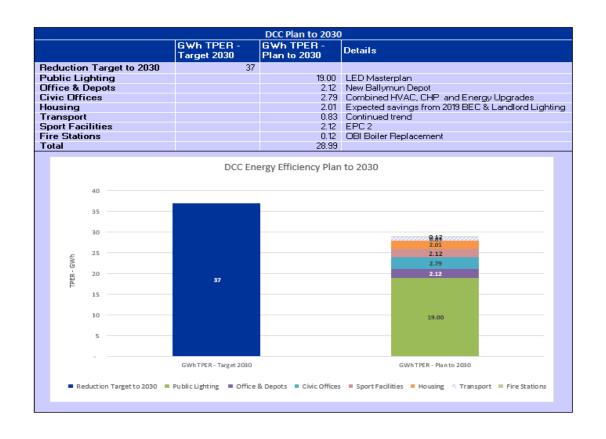






Project Pipeline





EPCI & EPCII

Total EPC 10 buildings, 5.2GWhs, 1000 tCO₂. EEOS used to fund M&V

Public Lights

9,500/47,000 PLs to LED to date. 50% plus savings anticipated.

5 year plan remaining to upgrade to LEDs

Housing:

Houses: Fabric Upgrade

Flats: Long Term Building Renovation Strategy

PL: 92 Housing Sites upgraded: 53% EE;16.5 tCO₂ pa

Transport

20% van fleet EV

Sustainable Mobility

Offsets for Flights: Voluntary Carbon Trading using NGO

VITA


Civic Offices: Upgrade to LEDs and install CHP

Public Buildings: DECs

Long-term Building Renovation Strategy



- Warmth and Wellbeing Scheme.
 - Objective is to improve the living conditions of vulnerable people in receipt of fuel allowance and living with chronic respiratory conditions
- Better Energy Communities:
 - Expected Energy Savings of 845MWh per annum
- Fabric Upgrade:
 - 8,871 Units
 - BER improvement F to C1
 - €46.4 Million saved in energy bills
 - 70% Houses in housing stock improved



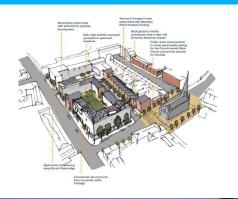


Long-term Building Renovation Strategy



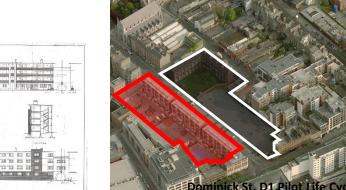


CORPORATION OF DUBLIN FLAT DWELLINGS









Assessment (LCA) Study



St Bricin's: 'Retrofitting and Renovation Project of the Year' award, Irish Building and Design Awards 2019.

Overall Programme for Flat Complexes

- 6,000 of 10,000 flats are over 40 years old and in need of renewal. Existing BER ratings E G
- Initial programme of 10 estates (1,300 homes). Mix of deep retrofit or demolition & new build.
- Apartments will meet 2050 Zero Carbon (operational) standards.

Specific Projects

- Deep retrofits: Dolphin House
- Home Performance Index (HPI)
- Pilot Life Cycle Assessment (LCA)
 Study
- Enerphit Certification
- Protected Structures: 1,000 homes are Protected Structures (PS) or are of historic interest.


Action Areas – Public Buildings



| Building | Rating | Total m² | Conditionned area (m²) | kWh/m²/yr | kWh indicator | kgCO2/m2/yr | kgCO2 indicator | Heating kWh/m²/yr | Electricity kWh/m²/yr | Typical Buildi kWh/m²/yı |
|--|--------|----------|------------------------|-----------|---------------|-------------|-----------------|-------------------|-----------------------|-----------------------------|
| | | | | | | | | | | |
| Civic Offices | D2 | 40862 | 39383 | 283 | 97 | 55 | 98 | 72 | 211 | 292 |
| ara Street Fire Station | E1 | 5571 | 5125 | 522 | 101 | 100 | 103 | 233 | 289 | 516 |
| Brien Institute | F | 3666 | 3283 | 584 | 131 | 111 | 131 | 359 | 225 | 446 |
| earse Street Library | C1 | 3535 | 3462 | 268 | 56 | 51 | 57 | 112 | 156 | 477 |
| allymun Leisure Centre | C1 | 4508 | 3279 | 859 | 58 | 160 | 58 | 729 | 130 | 1475 |
| nglas Leisure Centre | D1 | 2690 | 2171 | 1177 | 76 | 220 | 75 | 969 | 207 | 1549 |
| abra Parkside Sports Centre | B2 | 2256 | 2006 | 211 | 36 | 40 | 36 | 94 | 117 | 587 |
| entral Library | E1 | 2013 | 1934 | 479 | 101 | 93 | 103 | 111 | 368 | 473 |
| Catherine's Sports Centre | E1 | 1925 | 1925 | 570 | 108 | 107 | 107 | 405 | 165 | 529 |
| abra Library | В3 | 1860 | 1786 | 213 | 48 | 41 | 48 | 88 | 124 | 445 |
| chicore Sports Centre | B1 | 1669 | 1592 | 191 | 29 | 36 | 29 | 122 | 69 | 668 |
| allybough Community and Sports Centre | В3 | 1495 | 1461 | 254 | 48 | 49 | 48 | 115 | 139 | 530 |
| ogher Road Community and Sports Centre | CI | 1497 | 1470 | 183 | 58 | 36 | 58 | 123 | 66 | 329 |
| arkievicz Leisure Centre | E1 | 1424 | 1182 | 1274 | 105 | 241 | 106 | 770 | 504 | 1211 |
| hibsboro Fire Station | D1 | 1354 | 1218 | 490 | 81 | 93 | 82 | 307 | 183 | 606 |
| orth Strand Fire Station | D1 | 1100 | 1074 | 499 | 82 | 95 | 83 | 292 | 207 | 606 |
| ughrim Street Sports Centre | CI | 1008 | 996 | 143 | 55 | 27 | 55 | 108 | 36 | 260 |
| allyfermot Leisure Centre | C2 | 4429 | 4086 | 776 | 64 | 147 | 64 | 494 | 283 | 1222 |
| ty Hall | D2 | 2051 | 2011 | 346 | 89 | 66 | 89 | 172 | 174 | 390 |
| ishtown Sports and Fitness | cz | 1482 | 1221 | 400 | 63 | 75 | 63 | 262 | 138 | 636 |
| t Laurence O'Toole Recreation Centre | з | 1002 | 996 | 229 | 70 | 43 | 69 | 171 | 58 | 328 |
| oppintree Community Sports Centre | cı | 2513 | 2315 | 258 | 55 | 49 | 55 | 145 | 113 | 470 |
| olphin's Barn Fire Station | E2 | 989 | 949 | 731 | 121 | 138 | 121 | 476 | 255 | 606 |
| lanchardstown Fire Station | D1 | 989 | 905 | 469 | 77 | 89 | 78 | 293 | 176 | 606 |
| onnybrook Fire Station | E2 | 946 | 805 | 693 | 114 | 131 | 115 | 436 | 257 | 606 |
| inglas Fire Station | α | 908 | 804 | 397 | 65 | 76 | 67 | 184 | 213 | 606 |
| allaght Fire Station | E2 | 880 | 794 | 721 | 119 | 137 | 120 | 438 | 284 | 606 |
| illbarrack Fire Station | D2 | 852 | 772 | 538 | 89 | 101 | 89 | 364 | 174 | 604 |
| allymun Library | D1 | 831 | 813 | 306 | 82 | 58 | 83 | 150 | 156 | 373 |
| athfarnham Fire Station | E2 | 804 | 702 | 730 | 120 | 137 | 121 | 547 | 184 | 606 |
| entral Area Office | D1 | 678 | 678 | 250 | 77 | 48 | 77 | 99 | 151 | 325 |
| words Fire Station | Ei | 670 | 646 | 635 | 105 | 121 | 107 | 286 | 349 | 606 |
| nglas Library | C3 | 629 | 629 | 258 | 69 | 49 | 70 | 124 | 134 | 374 |
| polock Swimming Pool | E1 | 782 | 698 | 2020 | 110 | 378 | 109 | 1599 | 421 | 1844 |
| harleville Library | D1 | 424 | 419 | 323 | 85 | 61 | 84 | 210 | 112 | 382 |
| olphin's Barn Library | D2 | 546 | 477 | 362 | 95 | 68 | 95 | 231 | 131 | 382 |
| erenure Library | D1 | 295 | 288 | 294 | 80 | 66 | 95 | 170 | 124 | 370 |
| embroke Library | C2 | 342 | 333 | 239 | 62 | 46 | 63 | 85 | 154 | 385 |
| onaghmede Library | C1 | 470 | 470 | 196 | 50 | 39 | 52 | 121 | 76 | 389 |
| aheny Library | D1 | 442 | 432 | 344 | 85 | 66 | 86 | 154 | 191 | 404 |
| earse Area Recreational Centre | E2 | 259 | 250 | 359 | 113 | 68 | 113 | 193 | 166 | 318 |
| ublin Municipal Rowing Centre | D1 | 326 | 143 | 537 | 87 | 101 | 87 | 358 | 179 | 614 |
| ean McDermott Street Swimming Pool | D2 | 914 | 826 | 1714 | 93 | 322 | 93 | 1214 | 500 | 1844 |

Action Areas – Public Buildings





Case study: The Mansion House, 2010: A Protected Structure/National Monument

Technology: Solar thermal, solar photovoltaic, boiler replacement with controls & lighting upgrade.

Summary: The capital cost for the Mansion House project was €180,000. The project was undertaken by Dublin City Council with a substantial grant of 60% of the cost coming from SEAI under its Energy Efficiency Retrofit Fund (EERF).

Capital Cost: €180,000 Building Area: 1,200sq.m

Annual Energy Savings: 108,000 kWh

Annual CO2 Savings: 28 tonnes

Annual Savings: €6,000

Payback Period: simple payback 30 years

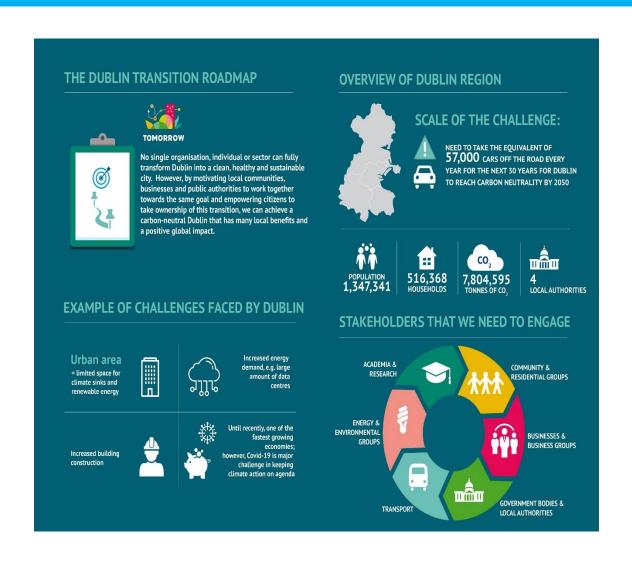
Fabric upgrade works identified in the 2009 Conservation Plan – roof,

basement, windows – have been completed.

Decarbonisation



- Dublin City Spatial Energy Demand Analysis
- District Heating
 - Dublin Waste to Energy Project
- Dublin Region Energy Masterplan
- Action 165 Climate Plan Decarbonisation Zones
- DLA Regional Proposal: Green Roofs and Solar Installations
- Decarb City Pipes
- Geothermal Potential
- Tomorrow Project
- Dublin and Mid-East Sustainable Energy Communities
- Home Energy Saving Kits/LED Demo



Action Areas – Sustainable Energy Communities



- Codema DCC's Energy Agency appointed as coordinator of the Dublin/Mid-East region
- National Climate Action Plan 2019: goal of 500 SECs by 2025 and 1,500 by 2030 Currently there are 101 SECs in Dublin Mid East and 19 in DCC area
- Goal of the programme is to organise communities, to educate in Energy and Climate Change, to undertake local energy masterplans to show possible projects, and to develop these projects
- DCC enables Codema to manage this process but also acts as Lead Applicant on behalf of communities who want to undertake an energy masterplan
- DCC hopes to partner with some of these SECs to develop energy projects involving council buildings and access grant funding.
- The project allows DCC to empower citizens in the energy transition

Leadership in Public Sector



DCC winners of

"Leadership in the Public Sector" at the SEAI Energy Awards 2020

https://www.youtube.com/watch?v=yYJN9PY-duAduAhttps://www.youtube.com/watch?v=yYJN9PY-duA

Leadership in Public Sector



Thank You

celine.reilly@dublincity.ie

Examples of Energy Performance Contracting in Dublin

Joe Hayden
Senior Executive Engineer
CODEMA



OUR TEAM



- Energy Advisers to Dublin Local Authorities
- Founded in 1997 as not-for-profit organisation
- 15 staff in TempleBar



OUR SERVICES










ENERGY AWARENESS



ENERGY
POLICY &
PLANNING



PROJECT MANAGEMENT



MATCH FUNDING

Codema EnPC EXPERIENCE



European Projects










This project has received funding from the European Union's Horizon 2020 research and innovation programme under grant agreement No 696040.

EnPC Projects

- 1. DCC EPC for 3 Leisure Centres (In year 4 of an 8-year contract)
- 2. DCC EPC for 7 Sports Centre (In year 1 of an 8-year contract)
- 3. Fingal CoCo EPC for 2 Public Buildings (Currently at Invitation to Submit Final Tender)
- 4. Dir leisure EPC for 3 Leisure Centres (Currently at Invitation to Submit Final Tender)
- 5. Tallaght District Heating System ESC (Contract awarded project under construction)

DCC EPC for 3 Leisure Centres





- The contract was signed in July 2016
- Works began in August 2016 and were completed by November 2016

PROJECT Key Findings





The EPC has operated as expected to date, achieving verified **energy** savings of 38%

The EPC has **reduced operational costs** by almost **one third** (as recorded by invoices for utilities and maintenance)



| | 2013 | 2014 | 2015 | 2017 | 2018 |
|------------------------|----------|----------|----------|----------|----------|
| Energy Costs (Ex. Vat) | €495,155 | €470,200 | €457,388 | €269,989 | €275,424 |
| Maintenance & Repair | €131,567 | €103,946 | €122,432 | €32,126 | €15,375 |
| Service Payments | €0 | €0 | €0 | €119,449 | €119,520 |
| TOTAL | €626,722 | €574,146 | €579,820 | €404,884 | €426,999 |



There is an average annual operational saving of €178,000

BUSINESS AS USUAL Vs EPC



Table 7: Energy Performance Contract (Forecast Based on Performance of Years 1 & 2)

| | Year 1 2017 | Year 2 2018 | Year 3 2019 | Year 4 2020 | Year 5 2021 | Year 6 2022 | Year 7 2023 | Year 8 2024 | Total |
|--|----------------|----------------|----------------|----------------|----------------|----------------|----------------|----------------|-------------|
| Energy Costs | €269,989 | €275,424 | €272,707 | €278,161 | €283,724 | €289,398 | €295,186 | €301,090 | €2,265,679 |
| Service Payments ^[2] | €119,449 | €119,520 | €119,449 | €119,449 | €119,449 | €119,449 | €119,449 | €119,449 | €955,596 |
| Repair Payments | €32,126 | €15,375 | €27,089 | €27,631 | €28,183 | €28,747 | €29,322 | €29,908 | €218,382 |
| TOTAL | | | | | | | | | €3,439,656 |
| Avoided spend on energy utilities over the duration of the EPC | | | | | | | | | €1,682,503 |
| ă. | | Total sa | vings as a | result of E | PC (includ | ling maint | enance ai | nd repair) | € 1,532,604 |

² Service payments are not subject to inflation as they are calculated according to fixed gas and electricity unit costs (€/kWh), as set out in the contract and measured energy savings (kWh)

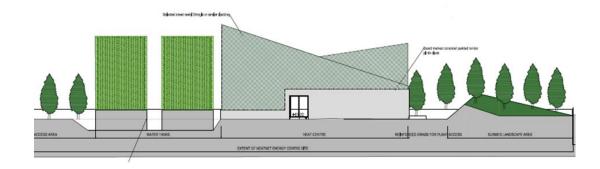
 Avoided spend on energy utilities over the duration of the EPC - €1,682,503





Tallaght District Heating Scheme

Heat Source: Data Centre Waste Heat



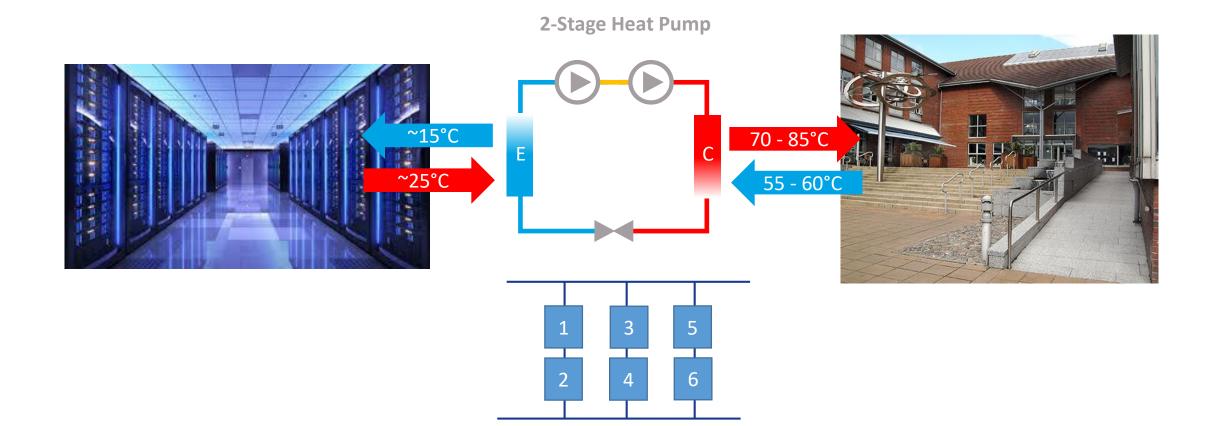






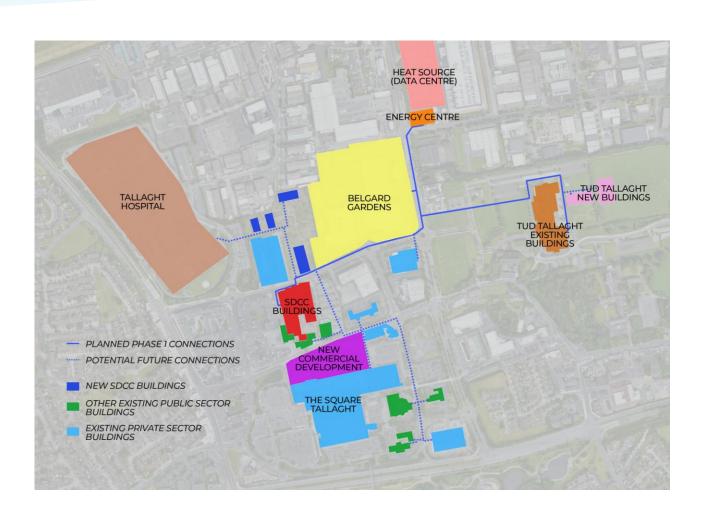
TDHS Design Concept





Tallaght District Heating Scheme



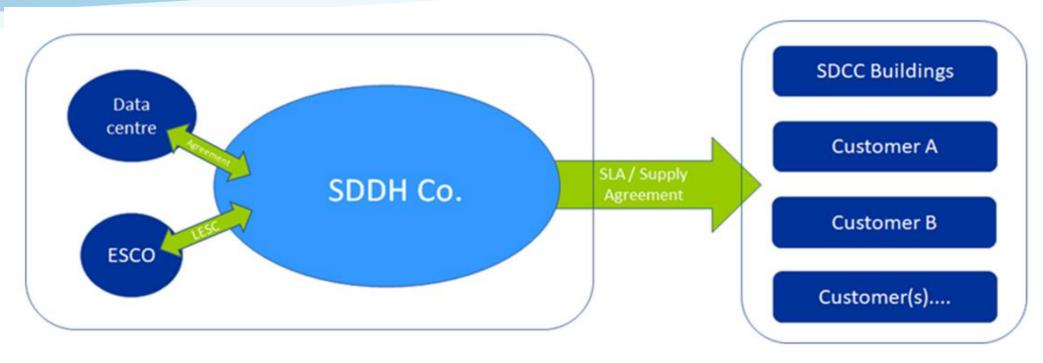


Energy System benefits:

- CO₂ savings of ~1,400 tCO₂ per year for proposed Ph. 1
- 100% electric system
- Cleaner air no particulates
- Utilises off-peak electricity
- Utilises waste heat which currently has no value
- Provides cooling as well as heating (high combined efficiency & lower water consumption)
- Integrates electricity and heat networks – allows balancing of the grid, greater utilization of renewable electricity

Relationship between stakeholders





- South Dublin County Council established a public not-for-profit utility which owns the system
- ESCo responsible for **Design Build Operation and Maintenance** of system
- Contract between ESCo and SDDH Co. is an **Energy Supply Contract** where ESCo gets paid based on units of heat produced at a fixed price.

EnPC Funding Structure



| Project Name | Contract | Contract duration | Contract Value | Capital investment | Source of Funding | Client | Grant | Private (via ESCo) | Number of Buildings |
|---------------------------|----------|----------------------|-------------------|-----------------------|-------------------------------------|------------------|------------------|-------------------------|---------------------------|
| Leisure centres EPC | EPC | 8 years | €1,473,592 | €750,000 | 70% Grant / 30% ESCo | | €525,000 | €225,000 | 3 |
| Sports and Leisure EPC | EPC | 8 years | €1,384,000 | €630,000 | 63% Client / 37% ESCo | €396,900 | | €233,100 | 7 |
| Fingal CoCo EPC | EPC | 8 years | €1,960,000 | €960,000 | 50% Client / 50% ESCo | €480,000 | | €480,000 | 2 |
| DIr Leisure EPC | EPC | 6 years | €1,692,000 | €700,000 | 40% Client / 60% ESCo | €280,000 | | €420,000 | 3 |
| | | | | | | | | | |
| Tallaght District Heating | ESC | 10 years | €9,820,000 | €7,972,000 | 61% Grant / 39% ESCo | | €4,862,920 | €3,109,080 | 5 |
| | | | | | | | | | |
| Overall Total | | | €16,329,592 | €11,012,000 | | €1,156,900 | €5,387,920 | <mark>€4,467,180</mark> | 20 |
| Total | | | | | | <mark>11%</mark> | <mark>49%</mark> | <mark>41%</mark> | |
| | | | | | | | | | |
| EPC only | | | €6,509,592 | €3,040,000 | | €1,156,900 | €525,000 | €1,358,100 | |
| | | | | | | √ 38% | <mark>17%</mark> | <mark>45%</mark> / | |
| | | | | | | | | | |



DLA Project Pipeline



- We have identified pipeline of 20 projects to be delivered using EnCP in the next 3 years.
- Includes 146 buildings
- Estimates CAPEX **€19,503,262**
- Estimates savings 29% (25GWh)
- Funding structure: 50% Public (20% Local Authority 30% Grant) 50% ESCo

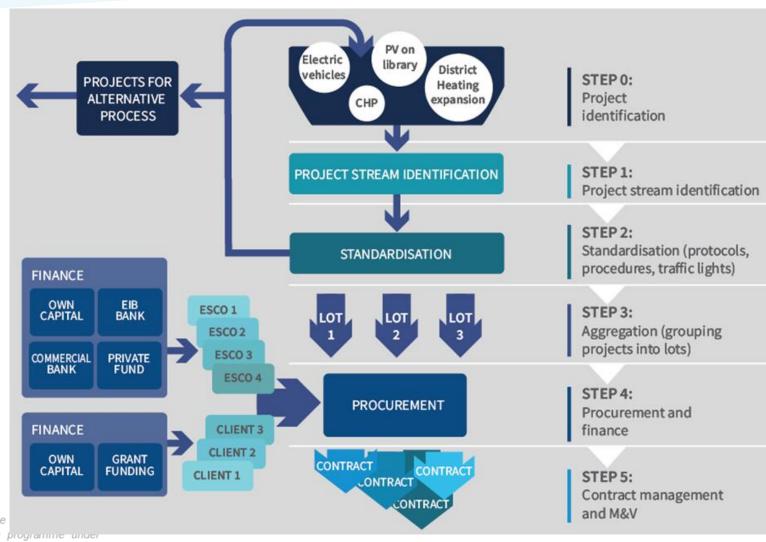


| Location (area, town_) | Type of investment[1] | Description of the investment | Quanti- fication [Buildings] | Current energy consumo- | Energy savings (%) | Renewable energy production | Energy investment costs |
|---------------------------|--------------------------------|---|------------------------------------|-------------------------------|-----------------------|-----------------------------|-------------------------------|
| DCC | Building Energy Efficency | Hwilding for new CHF and LED lighting - Civic Officer | , | 10,020,524 | 22% | - | 1730,560 |
| BCC | Building Energy Efficiency | SwenLeirure Centre førenergy efficiency mearurer | , | 4.238,47k | 2K t- | - | 1307,450 |
| pec | Evilding Energy Efficency | 30 kuildings for energy efficiency measures (LER, HP, PV) er ne Stonolarus | .34 | 64665 | 268 | - | 14,630,000 |
| pec | Evilding Energy Efficiency | anarqy afficiancy | * | 2,280,86 | 29(4) | - | 1500,304 |
| nec | Building Energy Efficency | 2 Summing Papitar Energy Efficient measurer - Seen McDermat and | £ | 2, 192, 1917 | 25% | - | 1245, 744 |
| as. | Building Energy Efficincy | Studdings for energy efficiency measures County Holl, Bolly ogen depot, Horkour Square and | • | 7,000,000 | ≪gs. | | 14,635,643 |
| as | Building Energy Efficency | Stairwa Control for Energy Efficient refurbirhment Madouhrook, Loughlistoun and Monketoun | 3 | 6,006,M0 | 368 | | M00,000 |
| DLF | Evilding Energy Efficiency | 564-vildings for ones qy officioncy measures (LED, HF, FY) | 50 | 8,704,711 | Mx. | - | 12,024,311 |
| F00 | Building Energy Efficency | Shuildings for snorgy officiency measures Swords County Holl, Draiocht (Library Building, Grove Road | 3 | R245,421 | 300 | - | 14,714,574 |
| rec | Evilding Energy Efficiency | 13 buildings for energy officiency measures (LEB, HF, FY) | æ | 4,070,240 | 268 | - | 1750,000 |
| ree | Building Energy Efficiency | 6 Heritage kuildings førenergy efficient Reforbishment | * | 2,446,343 | #Re | | A1K,116 |
| 1 00 | Electrical Yehical Charging | EY charging bule installed at Saf the departs in Fingel (2 na 500 M GC) art charges and then 228 M AC charges; 2 Lawre Contractor for | £ | - | | | 1100,000 |
| .spcc | Building Energy Efficiency | Encryy Efficient refurbirhment - Olandolkin and | £ | 6,816,025 | 24% | - | 1495,000 |
| SDCC | Evilding Energy Efficiency | 2 community truidings for energy efficiency measures including a the atre and one | £ | 074,045 | 25% | - | 1164,381 |
| spec | Ewilding Energy Efficency | 2 Office Evildings for energy efficient measures including County Hell and Clandolkin offices | £ | 5,667,651 | £87 | - | 1710,225 |
| SDCC | Building Energy Efficency | Elvilding for energy efficiency measure (LER, HF, FY) Arthurfountendali | ß | 2,144,242 | Site | - | 1250,000 |
| SDCC | Finnwahle Energy | renewable energy praject - 15kW zera- espart praject ta cover the base land al the leachate | , | 1,465,000 | £x. | | 115,000 |
| SDCC | Fonowable Energy | Arthurtoun landsill- 5 NW commercial FY form, developed as a Community-led | e | - | - | 4.440 | M, 008, 000 |
| SDCC | Electrical Yehical Charging | EV charging hole installed at 3xf the depate | , | - | - | - | 1100,000 |
| spec | Eistrict Heating | SDDHEstansion - to connect Civic Theotre ond FM Group to DH system | ž | **** | FZ:x* | - | 1405,271 |
| Tatalfavorago | | 775 WM | 146 | 05,500,000 | 24x | 4,445 | 119,503,264 |

Project Implementation Unit (PIU)



- 'one stop shop'
- project finance and delivery structure
- standardised the project development process
- Aggregating projects
- Facilitating privatefinance





This project has received funding from the Horizon 2020 research and innovation programme under grant agreement No 696040.

DLA **EnPC** EXPERIENCE



What we have learned:

- EnPC is an essential tool for project aggregation Aggregation of buildings (technical) and aggregation of contracts (financial)
- EnPC encourages a more holistic whole building approach to renovation and not individual measures (aggregation of measures)
- EnPC works with a **CAPEX** as low as €500k It is a viable solution for smaller buildings
- EnPC procurement is not more difficult, time consuming and costly. It is of similar complexity to the procurement "traditional" contracts.

FOR MORE INFORMATION

Email Joe.hayden@codema.ie

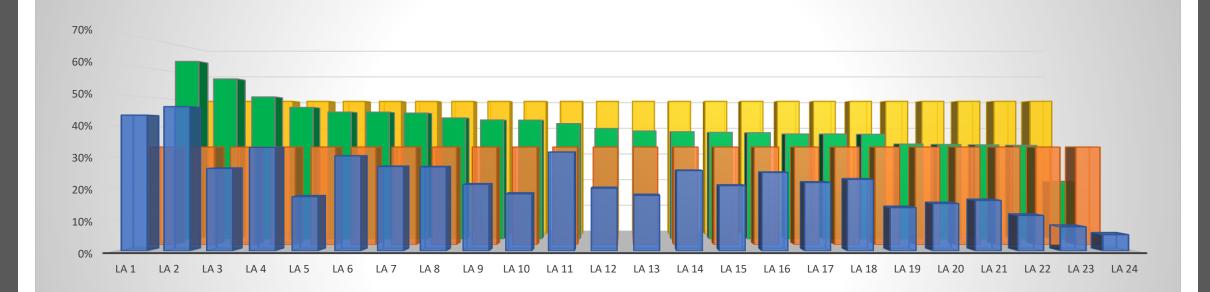
Phone (+353) 01 707 9818

Web www.codema.ie





LA Energy Efficiency Targets



Dedicated Resource to Drive Project



Road Management Office

Shared Service between LA's – Donegal County Council Lead LA



Public Lighting Unit set up 2017

Develop a Business Case for a Public Lighting retrofitting Project



Team

Daragh Quill

Brian Ahern

Brian Bourke















Summary of Project Inventory

- 21 Local Authorities Participating in the Project
- Approx. 250,000 PL's to be retrofitted
 - 80,000 Southern Region
 - 100,000 Eastern region
 - 70,000 North West Region
- Installed Capacity 31,500 kW to be retrofitted

Contract Structure

Design and Build Project

NEC4 Option C Contract (Target Cost)

Minimum Energy Efficiency target 55%

Bonus for overachieving energy efficiency

Using EEOS for additional support once programme of works agreed

First tender back 18th December 2020

Starting Retrofitting June/July 2021

Summary of Project?



A collaboration of 21 Local Authorities to retrofit their Public Lighting inventory to LED high efficiency lights



Total estimated CAPEX of approx. €150m



Once completed project will save LA's **€200 million** in energy and maintenance cost savings over the 20 year project horizon.



Save around **25,00 tonnes** CO² per year



Save 72,000 MWh/year in final energy per year (min 55% energy efficiency)













ELENA European Local Energy Assistance Energy Assistance European Investment Bank

ELENA Support

Project is receiving €1.9 million is
 Project Assistance funding



Climate Action Fund_{28 November 2018}

On completion of the Assessment Stage of the First Call for Applications for support under the Climate Action Fund, the following seven projects have been approved as eligible for support by the Minister for Communications, Climate Action and Environment, Richard Bruton T.D.

These projects will now proceed to the Validation Stage of the process. Projects that do not satisfactorily complete this stage will not progress to be supported by the Climate Action Fund.

| Organisation / Lead Applicant | Project Name | Maximum Support Approved |
|----------------------------------|---|-----------------------------|
| ESB eCars | ESB Electric Vehicle High Power Charging Infrastructure Development Project | €10,000,000 |
| Gas Networks Ireland | GRAZE Gas – Green Renewable Agricultural Zero Emissions Gas | €8,474,340 |
| Irish Rail | Hybrid Drive for Inter City Railcar (ICR 22000) fleet | €15,000,000 |
| Dublin City Council | Dublin District Heating System | €20,000,000 |
| South Dublin | District Heating Scheme | £4.447,952 |
| Road Management Office | Local Authority Public Lighting Energy Efficiency Project | €17,470,000 |
| Agency CLG | Driving HGV Efficiently into Brexit | G1,373,400 |
| | Total | €76,765,692 |



Roinn Cumarsáide, Gníomhaithe ar son na hAeráide & Comhshaoil Department of Communications, Climate Action & Environment

Climate Action Fund Receiving €17.47m grant assistance from CAF



Project Colour Temperature

Project will be installing warm temperature lights (up to 3300k)

| Location | Project Dimming and Trimming Profile | |
|--|---------------------------------------|--|
| National Road Networks | As per the TII- DN-LHT-03038 document | |
| City/town centres, main roads | Profile U14 25% reduction at midnight | 35 LUX Switch on 18 LUX Switch off 100% 12AM 6AM 75% |
| Residential Estates and Rural Residential Settlements | Profile U15 33% reduction at midnight | 35 LUX Switch on Switch off |
| Carparks | Profile U17 25% reduction at 9pm | 35 LUX Switch on Switch off 100% 75% 9PM 7AM 100% |
| Park areas, pedestrian areas | Profile U16 50% reduction at midnight | 35 LUX Switch on Switch off |













Public Lighting (Pre-LED retrofitting)

- 490,000+ Public Lights
- 58,800 kW installed capacity
 - 244 GWh/Year electricity consumed
 - Nationally once LED retrofit completed LA's will have saved at least 144 GWh/year (50% eff)



Thank You

Brian Ahern A/Senior Executive Engineer

Road Management Office

contact@rmo.ie

Any Questions?

